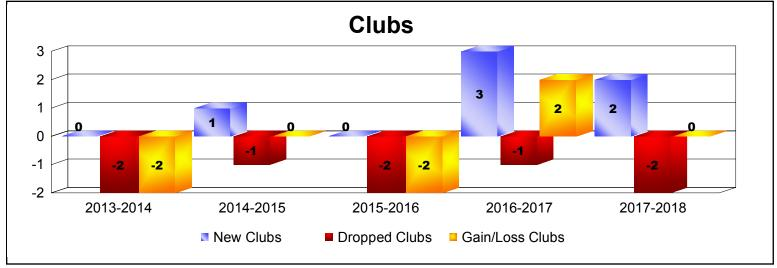
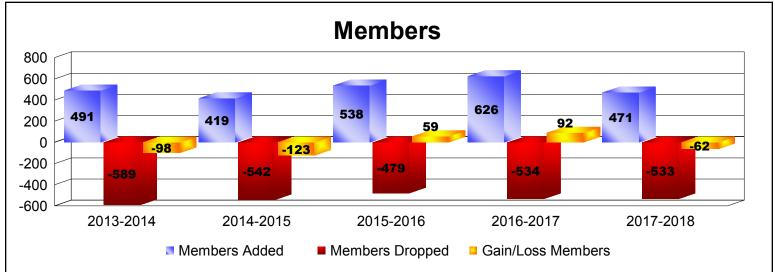
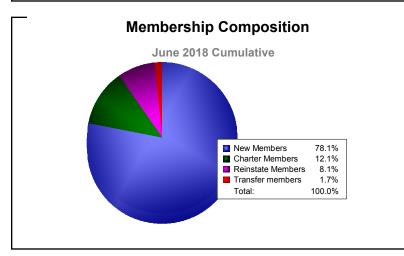
District 354 F

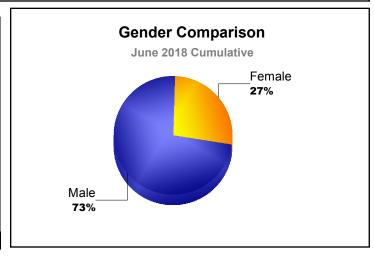
As of June 2018 Cumulative

Year	New Clubs	Dropped Clubs	Gain/ Loss Clubs	New Members	Charter Members	Reinstate Members	Transfer Members	Total Member Added	Total Members Dropped	Gain/ Loss Members
2013-2014	0	-2	-2	443	5	27	16	491	-589	-98
2014-2015	1	-1	0	360	34	19	6	419	-542	-123
2015-2016	0	-2	-2	499	8	18	13	538	-479	59
2016-2017	3	-1	2	531	75	14	6	626	-534	92
2017-2018	2	-2	0	368	57	38	8	471	-533	-62
Average	1	-2	0	440	36	23	10	509	-535	-26









MBR0065 Page 1 of 1 8/27/2018 9:23:55AM